

Angle Displacement Sensor Potentiometer

Model 8820

Code: 8820 EN Delivery: ex stock Warranty: 24 months



- Measuring range 0° ... 350°
- Non-linearity 0.5% F.S.
- Duration 100 x 106 movements
- Low torque
- Continuous rotation possible
- **Exceptionally inexpensive**
- Options: IP65, non-linearity 0.05% F.S.

Application

As an angle sensor that is both accurate and economical, this rotary potentiometer is suitable for all types of analog angle measurement up to 350°.

Typical fields of application include:

- Position feedback in servo-systems
- Pendulum weighing machines
- Cam and butterfly flap positions
- Jockey roller controllers
- Measuring the tension of threads and tape
- Trigonometric measurements at joints

Description

The heart of the potentiometric angular displacement sensors is an extremely precise, low-wear resistor track made of plastic. Due to its high resistance to abrasion, the sensors are particularly suitable for measurements for the purpose of quality assurance in ongoing production, where a long service life and large numbers of rotations are required.

The potentiometric angular displacement sensor uses a multi-finger slider system with precious metal contacts. This ensures good contact even when moving at high speed and in the presence of vibrations.

The high-precision resistor tracks are pressed in a lasercontrolled process and are therefore remarkably flat. This provides ideal conditions for a long service life.

The stainless steel shaft is supported by close-tolerance, low-friction, stainless steel ball bearings with double sealing discs.



Technical Data

Electrical values

Maximum operating voltage: 50 V Resistance: $4.7~\mathrm{k}\Omega$ Tolerance of resistance: ± 20 %

Recommended current in slider circuit (refer to drawing 1): $\leq 0.1 \,\mu\text{A}$ Maximum current in slider circuit: 10 mA

Power consumption at 40 °C (0 W at 125 °C): 3 W Insulation resistance: > 100 $M\Omega$ at 500 $\,$ V, 2 s Voltage strength: 500 V AC, 50 Hz, 2 s

Environmental conditions

- 55 °C ... +100 °C Range of temperature: Temperature coefficient of resistance: max. $-200 \pm 200 \text{ ppm/K}$ Temperature coefficient of output voltage: < 1.5 ppm/K

Mechanical values

350° ± 4° Measurement range: Non-linearity: $< \pm 0.5 \%$ F.S. Hysteresis: ≤ 15" angle measurement Resolution: 0.01°

Area of rotating: 360° rotatable in clockwise direction, inside the measurement range rotatable in any direction.

≤ 0.2 Ncm Torque: Adjustment speed: max. 600 RPM Axial load of shaft: max. 2.5 N Radial load of shaft: max. 2.5 N

Vibration: 5 Hz ... 2 kHz, max. 20 g / max. 0.75 mm Shock resistance: 50 g, 11 ms

Durability: $> 100 \text{ x } 10^6 \text{ movements at slider current} < 0.1 \ \mu\text{A}$

in the range precision bearing with double protection made of

Bearing: stainless steel Material:

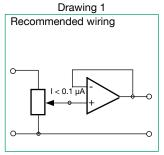
anodized aluminium, Housing flange:

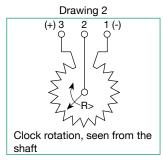
Shaft: stainless steel AISI 316 Electrical connection (see drawing): 3 pins for soldering, gold-plated

Protection class: according to EN 60529

Weight: 90 g Option -V500:

measuring range 345° ± 4° < 2 Ncm torque

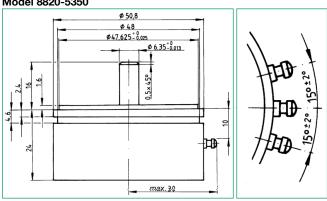


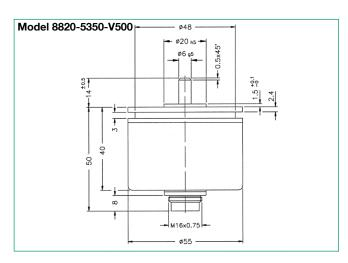


Note:

The technical data quoted are only evident if the sensors are used properly. Their outstanding properties are only available when the loading of the slider in the voltage divider is kept $< 0.1 \,\mu\text{A}$. If the measuring chain draws higher currents, the use of an operational amplifier as a voltage follower $(I < 0.1 \mu A)$ is necessary (see drawing 1 above).

Dimensional drawing Model 8820-5350





Order Information

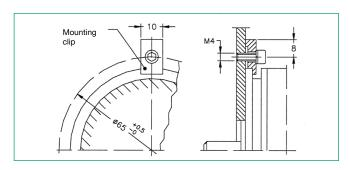
Potentiometric angle displacement sensor, measurement range 350° Model 8820-5350

Potentiometric angle displacement sensor, measurement

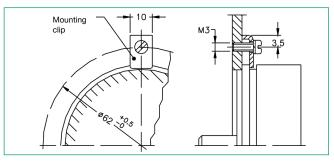
range 350°, IP65, with connector Model 8820-5350-V500

Accessories

1 set of mounting angles with screws (3 are part of delivery) for model 8820-5350-V500 and 8820-5350-V502 Model 8820-Z001



1 set of mounting angles with screws (3 are part of delivery) for model 8820-5350 and 8820-5350-V501 Model 8820-Z002



for model 8820-5350

Connection cable to burster desktop devices,

length 3 m, with 12 pin connector Model 99141-000F-0090030

Connection cable to DIGIFORCE®, length 3 m,

with 9 pin Mini D connector Model 99209-000F-0090030

Connection cable to panel devices (both ends open for soldering), Model 9900-000A-0090030 length 3 m

Supply units, amplifiers and control units like modular amplifier model 9243, digital indicator model 9180 or profibus module 9221 refer to section 9 of the catalog.

Options

Accuracy ± 0.05 % F.S. Model 8820-5350-V501 Connector and protection class IP65 Model 8820-5350-V500 (Mating connector model 9900-V554)

Combination of V501 and V500 = Model 8820-5350-V502

