

DIGIFORCE® – because every hit counts.

PRECISION MEETS SPEED.



DIGIFORCE®

PIONEERING PROCESS CONTROL - MADE BY burster.

SECURITY FOR YOUR PRODUCTION

DIGIFORCE® monitors processes in which precisely defined functional relationships between two or more process-relevant quantities need to be demonstrated. Recording, visualizing and evaluating the X/Y curve allow 100% monitoring of process quality, ensuring that the production step and every single produced part are checked.

DIGIFORCE® 9307 and DIGIFORCE® 9311 are pioneering process controllers developed for the demands of a challenging, often automated production. Both models are exemplary in their class, delivering rapid, precise evaluation results for applications that demand both high quality and high productivity. Take advantage now of greater security in your production process.





EXPERTS IN EVERY FIELD

DIGIFORCE® controllers are incredibly versatile.

They enjoy the trust of countless users in industries with extremely high quality standards; industries such as mechanical and plant engineering, automation and the automotive sector and its suppliers. And in increasingly important markets such as medical technology, biotechnology, e-mobility and drive engineering, DIGIFORCE® systems are already making a vital contribution to quality assurance.











Electr. Engineering



Electrical Power/

Energy Industry









Industry

Food



Industry

Machine



Manufacturers



Medical

Technology



Metal/Steel



Utility Vehicles

Precision

Engineering



University

Research Facility



Tool/Mold

Construction

Others

KEEPING INNOVATION IN THE FAMILY

DIGIFORCE® is the process monitoring system that keeps raising the bar.

The instruments in the DIGIFORCE® family are the benchmark of reliability when it comes to comprehensive monitoring of press-fit, joining, riveting and caulking processes, torque measurement or universal signal testing. Whatever the movement or joining system – pneumatic, hydraulic or servo-electric – DIGIFORCE® controllers are versatile to integrate with all forms of motion technology.

Cut your quality costs - DIGIFORCE® provides a detailed process analysis for continuous optimization. With DIGIFORCE® you are already equipped today for the growing demands of tomorrow's customers and markets.

Multitalent.

Unsurpassed performance scope in its class.

Precision pro.

Highly accurate measurement results.

Pace-setter.

Extremely rapid measurement and quick evaluation.

Quick-starter.

Automated sensor recognition and setup of evaluation elements.

Allrounder.

Support all relevant fieldbus interfaces.

Mathematical wizard.

Process security at a fair price.

INTEGRATES INTO ANY SYSTEM

Industry 4.0, the term coined for the smart factory revolution, depends on the increasing interconnection of people, machinery and product. A system-safeguard requirement placed on all those involved in a process is to design the basic production processes to be analyzable, controllable and safe.

DIGIFORCE® 9307 and DIGIFORCE® 9311 can be integrated into practically all controller or host environments.

The smart process monitoring systems visualize, analyze and evaluate important customizable parameters, and can transmit these parameters via the latest communication interfaces. Process status messages are routed to higher-level controllers in real time via Ethernet-based fieldbuses.

Communications interfaces:

- USB front-panel
- RS232*
- Ethernet

Fieldbus interfaces:

- I/O interface
- PROFIBUS
- PROFINET
- EtherNet/IP
- EtherCat*

* DIGIFORCE® 9307 only



DIGIFORCE® 9307

INTELLIGENT HIGH-END TECHNOLOGY.

A CLASS OF ITS OWN FOR ACCURACY

DIGIFORCE® 9307, the next generation of universal process controllers, is based on the entire applications experience of our customers, which has been applied to set new standards in the high-end sector of complex process monitoring.

Outstanding accuracy is a particular strength of the system; with an accuracy of 0.05 % of full scale for strain gauge sensors and analog process signals, your quality control system is on the safe side. The system also offers short response times, a wide choice of sensors and versatile fieldbus interfaces to provide a first-class solution even for complex monitoring tasks.

- Maximum precision for toughest requirements
- Simultaneous monitoring of two synchronous processes
- 128 measurement programs for a large variety of parts
- High measurement accuracy: 0.05% of full scale at 10 kHz sampling rate
- Smart signal sampling using a combination of Δt, ΔX, ΔY
- Ultra-fast evaluation (15 ms) and data transfer of dynamic measurements
- Fieldbus data logging in real time
- USB service interface on front-panel





EVALUATION THAT GIVES YOU EXTRA

DIGIFORCE® 9307 supports numerous measurement procedures and evaluation techniques.

Even **complex X/Y curves** can be analyzed thanks to a range of evaluation elements such as windows, thresholds, trapezoids, envelopes and extra mathematical operations. In addition to the global **OK/NOK result**, the user also gets detailed process information for a differentiated view and evaluation.



Window with configurable entry/exit sides, online signal, entry/exit coordinates, absolute and local min/max values, mean value, inflection point, gradient, area



Envelope curve, configurable entry/exit sides



Trapezoid window type X or Y, configurable entry/exit sides



Basic mathematical operators for calculating individual process values including evaluation (min/max comparison)



Threshold type X or Y, configurable crossing, crossing coordinates, absolute and local min/max values, mean value, inflection point, gradient, area



Rotary-switch evaluation for monitoring cyclical switching between maxima/minima

INTEGRATION WITH EASE

A wide choice of **fieldbus interfaces** and **Ethernet-based fieldbus protocols** ensures quick and reliable integration of DIGIFORCE® 9307 in practically every process environment.

- I/O interface
- PROFIBUS
- PROFINET
- EtherNet/IP
- EtherCAT

READY FOR YOUR SENSORS

DIGIFORCE® 9307 supports all main sensor types.



















- Strain gauge
- Potentiometer
- Process signal analog
- Piezo
- Incremental
- EnDat
- SSI
- Torque/Angle of rotation
- Resistance




DIGIFORCE® 9311

THE BENCHMARK OF ECONOMICAL QUALITY CONTROL.

EVERYTHING RELIABLY UNDER CONTROL

The pioneering **DIGIFORCE® 9311 force/displacement controller** delivers rapid, precise evaluation results for applications that demand both high quality and high productivity. The smart performance features and intelligent hardware **save setup times**, **simplify operation** and ensure **autonomous integration** in modern production systems. The unrivalled product specification gives businesses more security and dependability they need for increasingly complex production processes.

- Simple, quick setup on color display with touch operation
- 16 measurement programs
- USB service interface on front-panel
- Fieldbus data logging in real time
- Display and analysis of last 50 measurements
- Universal multi-area measurement channels
- Quick USB data logging
- Automatic sensor recognition thanks to burster TEDS







Further information: www.digiforce.info

PRACTICAL EVALUATION TOOLS

DIGIFORCE® 9311 supports numerous measurement procedures and evaluation techniques. Evaluation elements such as **windows**, **thresholds**, **trapezoids and envelopes** can be used to monitor a full curve, measure process-relevant variables and quickly signal a pass/fail result.



Window with configurable entry/exit sides, online signal, entry/exit coordinates, min/max values



Threshold type X or Y, configurable crossing



Trapezoid window type X or Y, configurable entry/exit sides



Envelope curve, configurable entry/exit sides

FLEXIBLE INTEGRATION

DIGIFORCE® 9311 is ready to integrate easily into your process environment, as it comes with the relevant fieldbus interfaces:

- I/O interface
- PROFINET
- PROFIBUS
- EtherNet/IP

AUTOMATIC SENSOR RECOGNITION

DIGIFORCE® 9311 includes the **burster TEDS** feature for the efficiency and security you need today. It can automatically read an electronic datasheet stored in the sensor for automated measurement-channel configuration. This efficiently safeguards the system from incorrect parameter settings.



COMPACT SENSOR PACKAGE

DIGIFORCE® 9311 supports a choice of major sensors.







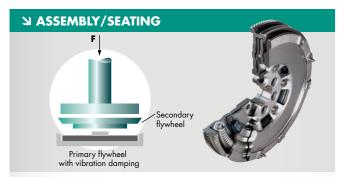


- Strain gauge
- Potentiometer
- Analog process signal
- Piezo

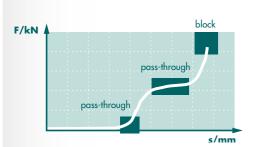


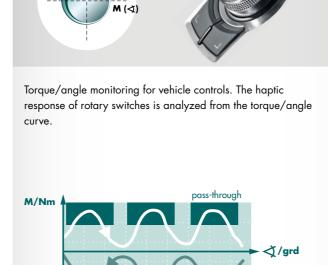
Quality in Focus

DIGIFORCE® - RELIABILITY AND CONTROL FOR EVERY JOB.

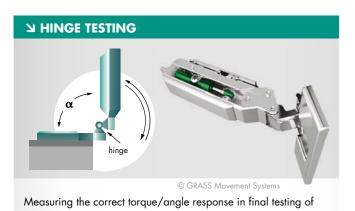


Monitoring primary and secondary flywheels of a dual mass flywheel during assembly.






☑ TORQUE/ANGULAR DISPLACEMENT




hinges.

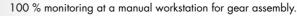
- ∢/grd

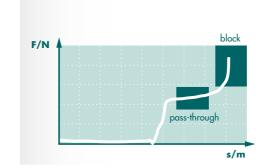










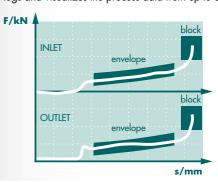








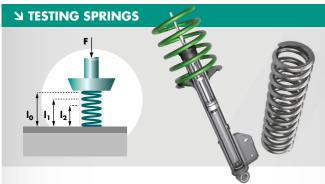
Multichannel monitoring of joining process in cylinder head assembly. The synchronous process during the assembly of valve seating rings and valve guides is measured and analyzed. DigiControl PC software logs and visualizes the process data from up to 32 controllers.



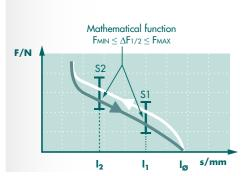


Quality in Focus

DIGIFORCE® - RELIABILITY AND CONTROL FOR EVERY JOB.

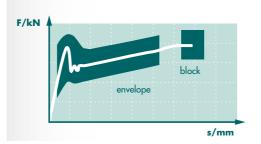


Testing of spring constant and hysteresis between applying and removing load.




Y CLINCHING

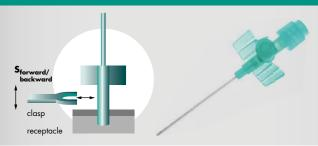
The flow process produced in the two sheet metal parts by the clinching stamp and die is monitored by a force/displacement measurement.



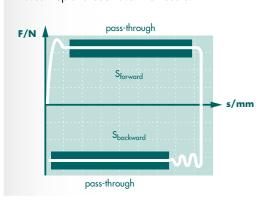
Monitoring the press-insertion of ball bearings in bearing cups.



4 FRICTION TESTING




Testing the ease of movement of a venous canula over the length of the steel insertion needle. The clasp holds the canula and moves it up and back over the needle.

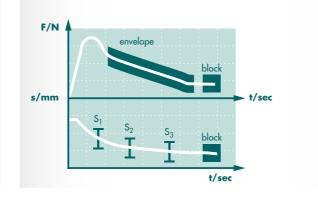


burster DIGIFORCE®

☑ DYNAMIC DAMPING RESPONSE



When monitoring e.g. furniture dampers, force and displacement over a defined period are measured in order to test and evaluate the damping response during the approach of an accelerated mass.

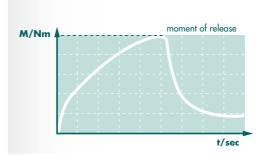


⅓ TORQUE

☑ PRESS-FITTING



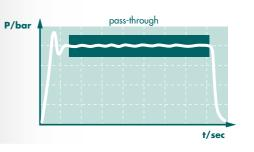
Testing the moment of release of a torque safety coupling under dynamic load.



IJ SIGNAL TESTING/LEAKS



Checking for continuous application of adhesive beads, e.g. to prevent leaks from gaps in the adhesive joint. This is done by monitoring the pressure/time curve in the dispensing line.





DIGIFORCE® 9307/9311

THIS COMPARISON STANDS UP TO EVERY CHALLENGE.

	DIGIFORCE® 9307	DIGIFORCE® 9311
	MODELS 1907	BIGGEREL 4311.
Area of use	Universal Process Controller for monitoring press-fit and joining operations, torque and process curves, spring and switch testing including resistance measurement, signal testing and leak detection.	Force/displacement Controller for processes in which precisely defined functional relationships between two process-relevant quantities need to be demonstrated.
Measurement channels	6	2
Active channels	3	2
Type of sensor		
Strain gauge	•	•
Potentiometer	•	•
Process signal analog	•	•
Incremental	•	
SSI	•	
EnDat	•	
Torque	•	
Angle of rotation	•	
Piezo	•	•
Measurement accuracy	0.05 % F.S.	< 0.2 % F.S.
Fieldbus interfaces		
I/O interface	•	•
PROFIBUS	•	•
PROFINET	•	•
EtherNet/IP	•	•
EtherCAT	•	
Interfaces		
USB (front-panel service port)	•	•
USB master		•
RS232	•	
Ethernet	•	•
Max. amount of measurement channels	128	16
Evaluation time	15 ms	25 ms
Evaluation elements	Window, trapezoid, threshold, envelope, rotary switch, mathematical operations	Window, trapezoid, threshold, envelope
X/Y-Reference (X-axis)	Absolute, trigger, final force, reference line	Absolute, trigger, final force, reference line

DigiControl

IT COULD NOT BE EASIER.

DigiControl PC SOFTWARE

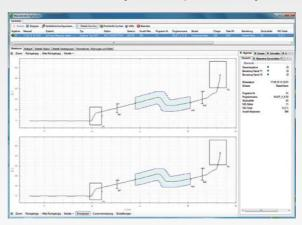
The DigiControl PC software and DIGIFORCE® make a powerful team.

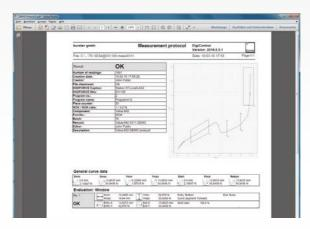
DIGIFORCE® works completely autonomously. It displays status information and evaluation results, and passes these to the controller. DigiControl is there to help you gain a closer understanding of the process and so increase process availability and reliability by offering numerous practical features, including convenient device configuration, data backups, automatic data logging mode (e.g. to capture production measurement data with clear parts references), a report viewer for analyzing test logs, and print-out and export of relevant quality data.

- Convenient device configuration via Ethernet or frontpanel USB port
- Data backups (upload/download)
- Parallel administration of DIGIFORCE® 9307 and DIGIFORCE® 9311
- Online data acquisition and data export with component ID
- Synchronous logging of measurement data for multichannel applications
- Test report viewer for analyzing measurement logs
- Service functions such as device software update and remote control via the remote interface

The "Measurement mode" function displays the curve and status information of the most recent measurement, including in optional multichannel view.

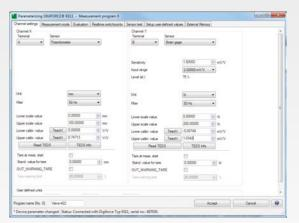
The associated measurement log is automatically saved in the background.

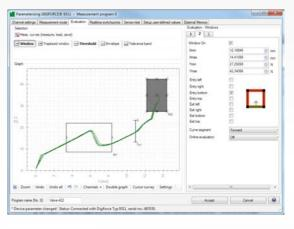




A Data-log wizard provides filters for selecting and displaying stored measurement logs. A report printout containing component data, curve information and all evaluation results can be generated for each individual measurement log.

Clearly structured configuration windows enable convenient device setup. Settings can be changed step-by-step either at file level or directly with the DIGIFORCE®.





The window, trapezoid, threshold and envelope evaluation elements can be configured using the DigiControl PC software or directly from the touchscreen of DIGIFORCE® 9311.



Your One-Stop Benefit

THE RIGHT SENSOR FOR YOUR JOB - FROM THE SENSOR EXPERTS.

DIGIFORCE® 9307 and DIGIFORCE® 9311 provide built-in sensor interfaces that allow the simultaneous connection of one or more sensors. Manufacturer-independent the main measurement principles are supported: resistive with strain gauge, potentiometric, standard process signals, incremental TTL and analog, SSI and EnDat absolute encoder interface.

We recommend burster sensors for outstanding measurement results and process reliability. Please find hereafter a selection of sensors for major application fields:

Miniature Precision miniature Tension and com-Compression Presses pression load cell load cell load cell load cell load cell 8402 8431 8451/8552 8524 8526 = ■ Measuring ranges from ■ Measuring ranges from Measuring ranges from Measuring ranges from ■ Measuring ranges from 0 ... 1 kN up to 0 ... 5 N up to 0 ... 500 N up to 0 ... 100 N up to 0 ... 100 N up to 0 ... 100 kN 0 ... 100 kN 0 ... 200 kN 0 ... 100 kN 0 ... 200 kN Ideal for dynamic For tensile and For static and dynamic ■ For static and dynamic Easy to mount on compressive force compressive forces measurements of tensile compressive force press ram and compressive forces measurements measurements ■ High accuracy ■ Compact, highly Standardized output Optional overload Standardized sensitivity robust and hermetically Small dimensions sealed design signal protection Compact design ■ Minimum lateral Suitable for all stand-■ Miniature dimensions ■ Extremely versatile ■ Welded IP64 sensitivity thanks to ard presses with a Drug chain qualified support diaphragms Ultra-flexible drua ■ Particularly easy to fit ram hole size of 8 H7 chain aualified cable cable ■ IP68 option or 20 H7 ■ Temperature compensation from -55 °C up to 200 °C Precision torque Potentiometric dis-Incremental displace-Inductive displace-Inductive displacement transducer ment sensor sensor placement sensors ment transducer 8661 8709/8712/8718 8738 8739/8741 8740 ■ Measuring ranges from 0 ... ±0.02 Nm up to 0 ... 10 mm up to 0 ... 5 mm up to 0 ... 1 mm up to 0 ... 1 mm up to 0 ... ±1000 Nm 0 ... 2000 mm 0 ... 100 mm 0 ... 50 mm 0 ... 150 mm Non-linearity Low linearity error Non-linearity Accuracy up to ■ Non-linearity \leq ± 0.05 % F.S. ±0.25 % F.S. or ± 0.05 % F.S. $\pm 0.5 \, \mu m$ ±0.25 % F.S. or option to ±0.1 % F.S. option to ±0.1 % F.S. Service life:

■ Diameter up to 8 mm

■ Vibration-proof and

dust-proof

Spring return

■ High degree of

protection IP66

■ Pneumatically operated

models available

■ Vibration-proof and

shock-proof thanks to

■ Ball-bearing mounted

push-rod fitted with

return spring and

sensing tip

encapsulated electronics

Push rod with 2 sliding

Teflon rings and M2

object under test

2 m cable

thread for attaching to

Service

KEEPING THE BIG PICTURE IN MIND.



GOOD ALL-ROUND ADVICE WITH DIGIFORCE®

burster provides a full range of services. Our "Carefree Service" strategy ensures that you can always count on precise high-speed process monitoring with DIGIFORCE®. Modular service components cover all aspects of your project.

SYSTEM DESIGN



IMPLEMENTATION

OPERATION

→ KNOWLEDGEABLE APPLICATION SUPPORT

Our experts are happy to provide advice and help based on their experience gained over many years in production-process monitoring and quality assurance.

→ OPTIMIZATION ADVICE

We make sure that you benefit from your measurement equipment while processes are running by continuously improving and optimizing your systems.

→ USER TRAINING

In structured and efficient training units designed for commissioning engineers, service staff and production personnel, your staff learn how to integrate and use DIGIFORCE® controllers and sensors smoothly and effectively. In these training sessions we look specifically at your application.

→ SYSTEM SETUP/COMMISSIONING

The clear operating structure of DIGIFORCE® lets you configure your system yourself. On-site startup support by one of our service engineers or service partners, which covers integration, fieldbus interfacing, parameter-setting, configuration and evaluation, can be provided for more complex system environments and customizations. We can also provide this support worldwide.

→ CALIBRATION SERVICES

Our accredited calibration centre offers you optimum reliability and traceability for initial calibration and recalibration of your DIGIFORCE® controllers and accompanying sensors. We can quickly provide German-accredited DAkkS or factory calibration certificates by appointment. After consultation with us also on-site calibration can be considered where applicable to avoid production downtimes. Our experienced service engineers and service partners can provide support with detailed testing.

→ INTERNATIONAL ASSISTANCE & SUPPORT

DIGIFORCE® systems run in applications worldwide. So you are right to expect also worldwide service. In cooperation with our international partner network we support you on-site exactly where our products work for you.

Check online at www.burster.com to find your regional contact who will consult and support you individually.



Presented by: A-Tech Instruments Ltd. sales@a-tech.ca; www.a-tech.ca Toronto: 416 754 7008, Montreal: 514 695 5147, Toll Free: 1 888 754 7008 burster DIGIFORCE®

Optional measurement

of angle and speed

■ Smart operating state

Contactless

indicator

Ultra-compact

108 movements

Positioning speed

Available as stylus

model or with free-

up to 10 m/s

moving rod



Measuring technology with perspective.

THE MEASUREMENT SOLUTION. DURSTER



